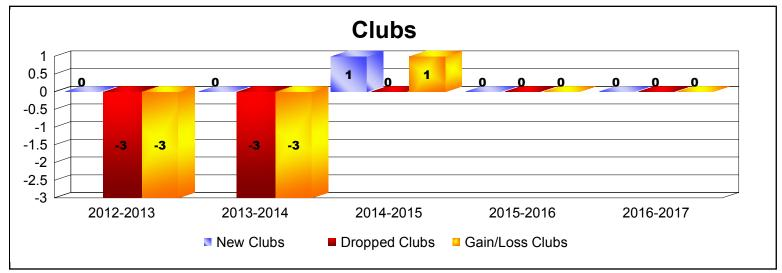
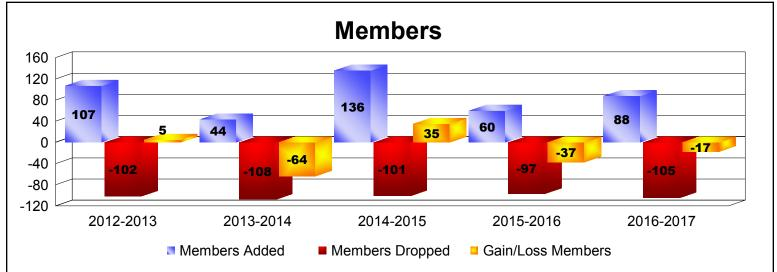
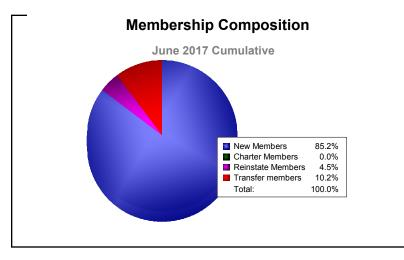
District T 2

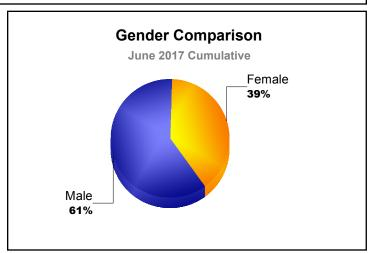
As of June 2017 Cumulative

Year	New Clubs	Dropped Clubs	Gain/ Loss Clubs	New Members	Charter Members	Reinstate Members	Transfer Members	Total Member Added	Total Members Dropped	Gain/ Loss Members
2012-2013	0	-3	-3	90	2	8	7	107	-102	5
2013-2014	0	-3	-3	38	0	2	4	44	-108	-64
2014-2015	1	0	1	96	23	15	2	136	-101	35
2015-2016	0	0	0	46	0	9	5	60	-97	-37
2016-2017	0	0	0	75	0	4	9	88	-105	-17
Average	0	-1	-1	69	5	8	5	87	-103	-16









MBR0065 Page 1 of 1 7/21/2017 12:53:18PM